


by Lindsay Windows



with optional sidelites and transoms available late 2022. Ask your dealer for details.



2-LITE PATIO DOOR



3-LITE END OPERATOR

fixed

2-LITE PATIO DOOR



3-LITE END OPERATOR



3-LITE CENTER OPERATOR



4-LITE PATIO DOOR

with Low E Glass

Blinds TILT, RAISE & LOWER in a sealed IG unit.












MOON



GREY

STEEL REINFORCEMENT



FEATURES

- Heavy-duty adjustable metal rollers and aluminum track for easy operation
- Interlock engineered for strength, operation and energy performance
- Jamb Covers -for enhanced appearance
- Aluminum threshold
- Bigger, beefier, reinforced sash
- Removable sashes to allow for moving of large objects in and out of home
- Operating sash can be changed to reverse operating direction without removing frame
- Fully assembled, fusion welded frame and sash
- Transom and sidelites available
- With or without integral nail fin
- Standard and custom sizing available
- $5^{7/8}$ " overall frame depth
- 4 ⁵/₈" behind nail fin
- 13/4" sill height
- Standard 2-point lock

COLOR CHOICES

Many color and laminate combinations are available. Choose from same exterior and interior solid vinyl colors, interior laminate woodgrains, interior and exterior solid color laminations, or exterior and interior paint coatings. Warranty covers both exterior and interior laminates and paints. See warranty for details. Actual colors may vary from those shown.

Exterior/Interior Solid Vinyl



Exterior/Interior Laminates



Interior Laminate Woodgrains



LIGHT

GOLDEN MADIF







Exterior/Interior **Paint Coatings**



larger jobs. Many color samples are

available upon request.

OPTIONS


- Triple pane glass with argon or krypton
- Top-mount screen for improved operation
- Pet mesh screen
- Between-the-glass blinds with soft coat Low-E which Tilt, Raise & Lower
- Foot and/or key lock for added security

PERFORMANCE

Depending on the glass package, ratings may vary from .25 to .29 per Northern EnergyStar 7.0

		DP	AIR	WATER
425 PD	72 x 80	50	0.07	6.89
425 PD	96 x 96	45	0.07	6.89

GRID TYPES







SIMULATED DIVIDED LITE

LOCKING OPTIONS

Matching or Two-Tone handle sets available.



STANDARD 2-POINT LOCK



STANDARD HANDLE



STANDARD **KEYED**



UPGRADED KEYED



OPTIONAL



FOOT LOCKS & VENTING

HARDWARE COLOR

Actual colors and finish may vary from those shown.



SATIN NICKEL

BRASS



ANTIQUE

BRASS

CL AY

BRONZE









DARK OIL **RUBBED BRONZE**

BLACK

MINNESOTA

1995 Commerce Ln. N. Mankato, MN 56003 507-625-4278

MISSOURI

11 Cedar Ct. Union, MO 63084 636-583-0850

ILLINOIS

55 S. Constitution Dr. Aurora, IL 60506 630-892-5091







